

E220-AMxD

E220

Technical Data

[STATUS]



The E220 standalone meter meets all the requirements set by the Digitisation Act. It is designed to meet most of the FNN requirements for base meters and suits both 3-phase 4-wire and 1-phase 2-wire applications. The E220 is an SLP meter that also delivers GRID values. Optional modules available include a Dual Tariff Module or an LMN interface (alternatively RS-485 or wireless M-Bus).

Date: 08.01.2018

File name: D000063493 E220-AMxD Technical Data en b

© Landis+Gyr D000063493 en b

Revision history

Version	Date	Comments
a.01	18.12.2017	First draft.
а	08.01.2018	First edition.
В	16.02.2018	Correction in MID

Although the information contained within this document are presented in good faith and believed to be correct, Landis+Gyr (including its affiliates, agents and employees) disclaim any and all liability for any errors, inaccuracies or incompleteness relating to the product. Landis+Gyr makes no warranty, representation or guarantee regarding the performance, quality, durability or suitability of the products for any particular purpose. To the fullest extent permitted by law Landis+Gyr disclaims (1) any and all liability arising out of the use of the product, (2) any and all liability, including, but without limitation to, special, consequential and indirect damages and losses, and (3) any and all implied warranties, including, but without limitation to, fitness for purpose and merchantability.

The information contained in this document is strictly confidential and is intended for the addressee only. The unauthorised use, disclosure, copying, alteration or distribution of this document or the contents thereof is strictly prohibited and may be unlawful.

All product information are subject to change without notice.

Residential Meter

The E220 is a standalone meter ("moderne Messeinrichtung") according to the Digitisation Act. The meter is suitable for both 3-phase 4-wire and 1-phase 2-wire applications.

The E220 is an SLP (Standard Load Profile) meter that measures active energy (A+ and/or A-) and shows the recorded values on display. If enabled, instantaneous power is displayed on the second line of the display.

According to the Digitalisation Act, the following historical values can be accessed through the main menu by entering the PIN code:

daily consumption 730 daysweekly consumption 104 weeks

monthly consumption 24 months (30 days)
 annual consumption 2 years (365 days)

GRID functions

GRID values are available in each meter.

Configuration

The E220 can be ordered in four different measurement mode configurations:

- +A with return stop
- -A with return stop
- +A/-A
- -A balanced

Options

The E220 has a module slot for options. There are several optional modules:

- Dual Tariff Module
- RS-485 LMN interface
- Wireless M-Bus LMN interface (from June 2018)

E220-AMxD – Technical Data

General

Functions

Measurement

E220-AM1D direct connected meter, 60A Measurement system shunt

Control/operation

Optical interface/flashlight operation

according to FNN requirements

Outputs

Optical information and customer interface

INFO DSS unidirectional data push every second

Optical pulse output according to DIN EN 62056-21 E220-AM1D, 60 A 10000 imp/kWh

Display

LCD display according to FNN
Number of lines 2 lines
Height of characters (values) 8 mm

FNN compliance

Meets the FNN requirements regarding: display and operation, INFO-DSS interface, terminal and terminal cover.

Voltage and Frequency

Nominal voltage U_n

E220-AM1D 3x230/400 VAC

Extended operating voltage range

E220-AM1D 80% – 115% Un

Nominal frequency f_n

E220-AM1D 50 Hz (± 2%)

MID-specific Data

Current

Reference current I_{ref} E220-AM1D 5 A

Minimum current Imin

E220-AM1D \leq 0.05 x I_{ref}

Maximum current Imax

E220-AM1D 60 A

Measurement Accuracy

E220-AM1D according EN 50470-3
Active energy class A

General Data

Power Consumption

Power consumption

Voltage path per phase < 1.0 W Current path per phase < 0.05 VA

Environmental Influences

Temperature range

 $\begin{array}{lll} \mbox{Operation (ambient temperature)} & -25 \ ^{\circ}\mbox{C to } +55 \ ^{\circ}\mbox{C} \\ \mbox{Operation LCD display} & -25 \ ^{\circ}\mbox{C to } +70 \ ^{\circ}\mbox{C} \\ \mbox{Storage (ambient temperature)} & -40 \ ^{\circ}\mbox{C to } +70 \ ^{\circ}\mbox{C} \\ \end{array}$

Ingress protection according to IEC 60529

IP54

Environmental conditions according to Measuring Instruments Directive (2014/32/EU)

Electromagnetic Compatibility

Electrostatic discharges according to IEC 61000-4-2
Contact discharge 8 kV
Air discharge 15 kV

Electromagnetic RF fields according to IEC 61000-4-3 80 MHz to 2 GHz 10 and 30 V/m

Radio interference suppression according IEC/CISPR 22 class B

5.435

Fast transient burst test according to IEC 61000-4-4
Current and voltage circuits under load

according to IEC 62053-21 4 kV

Surge immunity test according to IEC 61000-4-5
Current and voltage circuits 4 kV

Insulation Strength

Insulation strength

4 kV AC at 50 Hz during 1 min.

Impulse voltage 1.2/50 μs according to EN 50470-1

4 kV

Impulse voltage 0.1/2000 μs

7 kV

Protection class according to IEC 62052-11 Isolation

Safety Approval IEC62052-31
Overvoltage category III
Test Voltage 6kV
Utilisation Category UC1

Material

Case

Case material polycarbonate (GF)
UV stabilised, fire retardant and self-extinguishing
Housing class V2
Terminal block class V0

Weight and Dimensions

Weight

1.040 kg

Dimensions
Width 170 mm
Height incl. terminal cover 236 mm

Depth 65 mm

Options

Hardware Options

RS-485 LMN (Local Metrological Network) interface
Wired LMN (RS-485) LMN-1
Transmission speed 921.6 kBits/s
Connector RJ-12 / 6p6c

Isolation Auxiliary

Inputs SELV
Open circuit voltage 12VDC
Max. circuit current 100mA
Outputs SELV
Voltage 12VDC
Max. current for each output 10mA

Dual Tariff Module

Terminals 13/15 Control voltage $U_s=230V$

Module B2T/L2T 230V (x.8.1) Export 2 tariff, import 2 tariff

 $U_s=230V \rightarrow 1.8.1/2.8.1$, $U_s=0 V \rightarrow 1.8.2/2.8.2$

Module B2T/L2T 230V (x.8.2) Export 2 tariff, import 2 tariff

 $U_s\text{=}230\text{V} \rightarrow 1.8.2/2.8.2,\, U_s\text{=}0\text{ V} \rightarrow 1.8.1/2.8.1$

Module B2T/L1T 230V (1.8.1) Export 2 tariff, import 1 tariff

 $U_s=230V \rightarrow 1.8.1/2.8.0, U_s=0 V \rightarrow 1.8.2/2.8.0$

Module B2T/L1T 230V (1.8.2) Export 2 tariff, import 1 tariff

 $U_s=230V \rightarrow 1.8.2/2.8.0, U_s=0 V \rightarrow 1.8.1/2.8.0$

Isolation Auxiliary

Inputs HLV

reinforced insulation by optocoupler

Passive Inputs, external voltage required for activation
Control Voltage 230VAC
Max. input current 0.8mA

Firmware Options / Parameterisation

Measurement modes

+A with return stop; active plus only
-A with return stop; active minus only
+A / -A; active plus and active minus
-A balanced without return stop; active totalised

PIN protection

With PIN protection Without PIN protection

Instantaneous power display

Displayed on 2nd line Not displayed

Customer settings at power fail

Keep customer settings Reset to factory settings

License Declarations

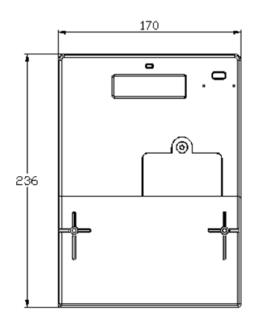
Third-Party / Open Source Modules

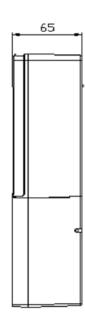
Components and copyright

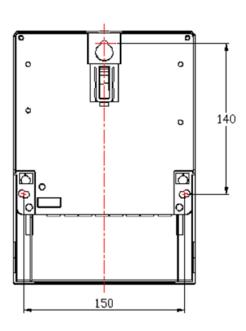
Mbed TLS Package V2.4.2

Copyright © The Apache Software Foundation, Apache
License v2.0

Case Dimensions (with Terminal Cover and Module Cover)

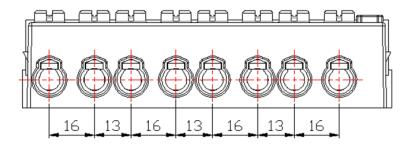




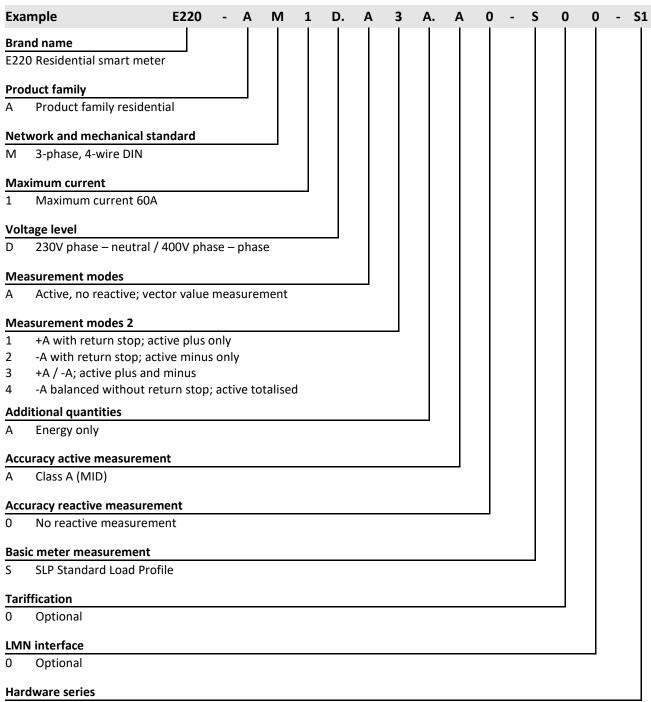


Dimensions of Connection Terminals

E220-AM1D 60 A direct connected



Type-designation



S1 Series 1

Contact:

Landis+Gyr AG
Theilerstrasse 1
CH-6301 Zug
Switzerland

Phone: +41 41 935 6000 www.landisgyr.com

